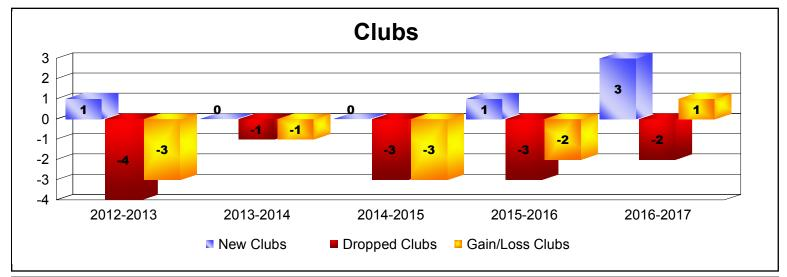
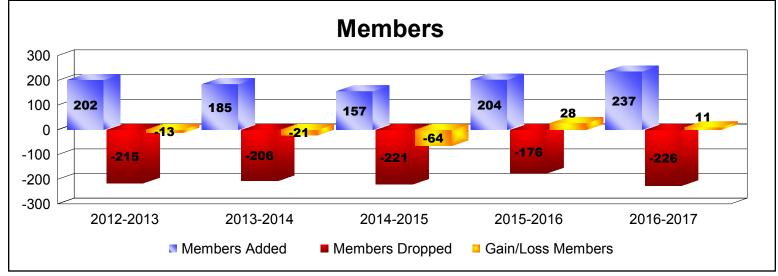
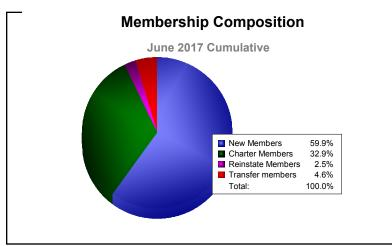
District 2 T2

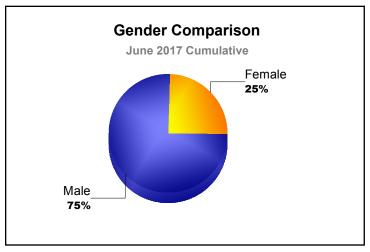
As of June 2017 Cumulative

Year	New Clubs	Dropped Clubs	Gain/ Loss Clubs	New Members	Charter Members	Reinstate Members	Transfer Members	Total Member Added	Total Members Dropped	Gain/ Loss Members
2012-2013	1	-4	-3	157	24	5	16	202	-215	-13
2013-2014	0	-1	-1	156	7	3	19	185	-206	-21
2014-2015	0	-3	-3	129	0	25	3	157	-221	-64
2015-2016	1	-3	-2	170	22	3	9	204	-176	28
2016-2017	3	-2	1	142	78	6	11	237	-226	11
Average	1	-3	-2	151	26	8	12	197	-209	-12









MBR0065 Page 1 of 1 7/21/2017 12:48:01PM